





SCOPE

ACI WEB SESSIONS

- During the earthquake, external prestressed beams hit against the horizontal concrete stoppers suffering damage in webs and bottom flanges close to their support, reducing their shear strength and affecting their support area.
- The idea was to repair them without having to replace them, reestablishing or improving their original properties without interrupting the traffic over the bridge.

2.2. REPAIRING OF PRESTRESSED BEAM DAMAGE

PROCEDURE


1.-Installing a temporary vertical support to the beam as close as possible to the end of the beam.

2.-Removing all the concrete and rebars damaged by the distortions or failure and cleaning up all the surfaces.

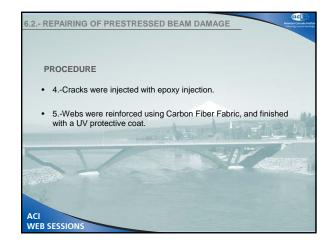
3.-Web and bottom flange concrete repairing were executed using two kinds of concrete depending on the size of the damage:


- Grout morter mixed with 25% 10mm gravel, and repairing morter with fiber for small volumes. In both cases a bonding agent was applied on the old concrete surface.

ACI
WEB SESSIONS












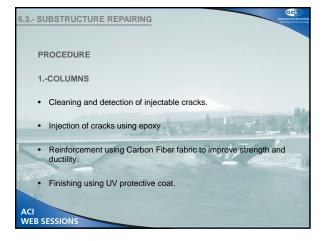
























## 6.3.- SUBSTRUCTURE REPAIRING

## 2.-SHEAR WALL PIERS

- Cleaning and removal of all damaged concrete and rebars.
- Replacing of vertical rebars spliced with the old bars improving confinement with external horizontal rebars.
- To apply bonding agent in all the old concrete surfaces and to install formworks.(not always)

aci

- Casting of repairing concrete or morter in +/-1" layers.
- Installing horizontal carbon fiber fabric reinforcement to improve vertical bars confinement to avoid rebars buckling.
- Finishing using UV protective coat.

ACI WEB SESSIONS











